

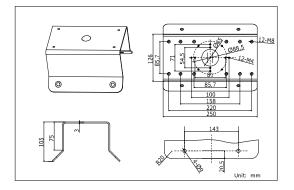
CM Camera Corner Mount Adapter



Features

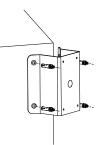
- For Mounting on Corner
- Construction Aluminum Die-Cast Alloy

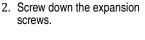
Dimensions



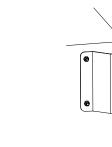
Installation

1. Choose appropriate wall surface and use expansion screws to fix the bracket.





0



NOTE: The actual bracket may vary from the picture above.

Order Model

СМ

Specifications

	СМ
Appearance	Hikvision white
Range of Application	It can be used with some wall mount bracket
Material	Aluminum alloy
Dimensions	126 mm × 105 mm × 250 mm (4.96" x 4.13" x 9.84")
Weight	1950 g (4.3 lbs)

NOTES:

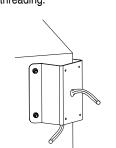
The bracket should be installed on flat surface.

The site of screw hole should be noticed when using with wall mount bracket.

Load capacity of wall corner should be more than three times the weight of camera and bracket.

Load capacity of bracket is 10 kg.

3. Complete the bracket installation and wire threading.



OPTIONAL: This bracket can be used with some wall mount brackets to realize a corner mount, as follows:



Hikvision USA Inc., 908 Canada Court, City of Industry, CA 91748, USA • Hikvision Canada, 4485 Dobrin, St-Laurent, Quebec, Canada, H4R 2L8 Tel: +1-909-895-0400 • Toll Free in USA: +1-866-200-6690 • E-Mail: sales.usa@hikvision.com • www.hikvision.com © 2015 Hikvision USA Inc. • All Rights Reserved • Specifications subject to change without notice.